



Naza Eastern Motors Sdn. Bhd.



Rhino Decals

Suzuki Jimny Rhino Decals are captivating graphics that enhance the adventurous appeal of your vehicle with dynamic motifs.



Suzuki Heritage Grille

The Suzuki Heritage Grille is a stylish and retro-inspired front grille based on the infamous SJ-series design that adds a touch of retro charm to your Jimny's appearance.





Rain Wind Deflectors & Chrome Side Mirror

Rain Wind Deflectors and Chrome Side Mirror are stylish enhancements for your Jimny, offering protection from rain and adding a touch of elegance to its exterior.



Side & Front Bumper Under Garnish

The Bumper Under Garnish is a sleek and protective add-on that enhances the lower portion of the Jimny's bumper and side skirt, adding style and safeguarding against minor impacts.



"DLX" Floor Mat

DLX Floor Mats with customised Jimny logo are high-quality, durable mats designed to protect your vehicle's interior from dirt, spills, and wear, while adding a touch of style and comfort.



Rhino Spare Tire Cover

The Rhino Spare Tire Cover is a rugged and protective accessory that shields your spare tire from the elements, while showcasing the highly regarded Rhino logo.



Jimny Red Mud Flaps

Red Mud Flaps are practical and stylish accessories that safeguard the body from mud, dirt, and debris, while adding a vibrant pop of colour to your ride.







Differential Guard

The Differential Guard is a robust and protective shield that safeguards your Jimny's differential from potential damage during off-road adventures and rough terrain.

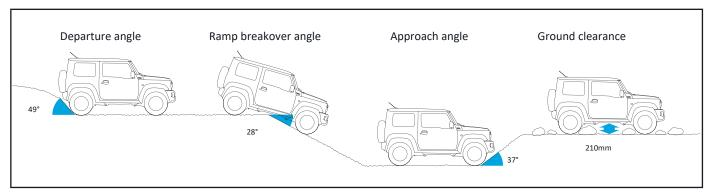
DEPEND ON ROBUST AUTHENTICITY





Four uncompromising features define the Jimny Rhino as a serious off-road machine:

- · A robust ladder frame
- Three ample body angles
- 3-link rigid axle suspensions with coil springs
- 4WD with a low-range transfer gear.

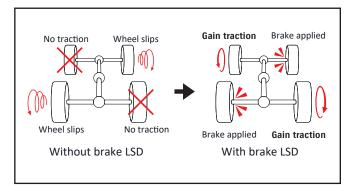


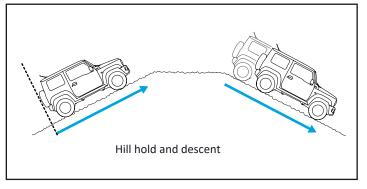


POWER YOUR OFFROAD AMBITIONS

Nothing stands in your way when driving the Jimny Rhino. It takes you wherever you want to go with unrivalled agility, precision control and powerful torque when you need it most.







SPECS ===

ENGINE

Engine Type Petrol 1.5L VVT Fuel Supply System Multipoint injection

Bore x Stroke (mm) 74.0 x 85.0 Compression ratio 10 Displacement (cc) 1,462cc

Max Horsepower (hp @ rpm) 75kW (100hp) @ 6,000rpm

Max Torque (Nm @ rpm) 130Nm @ 4,000 rpm

TRANSMISION

Transmission Type 4 – speed auto Gear ratio 1st-2.875 2nd-1.568

> 3rd-1.000 4th-0.697 Reverse-2,300

Part-time 4WD (with low High- 1.320 range transfer gear) Low- 2.644

PLATFORM & SUSPENSION

Platform Ladder frame Suspension System (Front) 3-link rigid axle with coil spring Suspension System (Rear) 3-link rigid axle with coil spring

Braking System Type (Front) Solid discs

Drum leading & trailing Braking System Type (Rear)

DRIVING SYSTEM

4X4 (Allgrip Pro) Part time 4WD

(low range transfer gear)

PERFORMANCE

Maximum speed: 140 km/h Fuel 6.8I/100km

Turning Radius(m) 4.9 DIMENSION

3.480mm* Length (front to rear bumper)

Width 1.645mm 1.720mm Height Wheelbase 2.250mm Ground clearance 210mm

Wheel Size 195/80 R15 (Alloy) Weight (kg) 1,435 (gross weight)

Seating capacity Fuel Tank Capacity (litres) 40

Boot Size (litres) 85 (rear seat raised)

VDA method

377 (rear seat folded)

VDA method

STEERING

Recirculating ball Type

KEY FEATURE

Exterior Features

Styling:

o Practical drip rail

o Flat square bonnet

o Angled bumper edges

Headlamp:

o LED projector headlamps with washer

o Automatic light sensing

Halogen front fog lamps

15" alloy rims (5pcs include spare tyre)

(195/80 R15)

Laminated front windscreen & tempered glass for side & rear window

Spare tire cover

Interior Features

Touchscreen (media system):

o Bluetooth, USB, AUX, Radio (AM, FM)

o Apple Car play

*Bluetooth is a registered trademark of Bluetooth SIG,

Inc.

Audio system:

o 2 speakers (front)

o Smartphone linkage display audio + BluetoothInstrument panel

(on board computer): o Tachometer & speedometer (analog)

o Info display

Gear positioning indicator

Driving range

o Light-off/key reminder

o Door ajar warning - lamp

o Fuel warning indicator - lamp

Steering wheel:

o Leather covered steering wheel

o Equipped with cruise control & audio control

button o Tilt steering wheel

Seats:

Walk-in mechanism (passenger side)

to give access to rear seats.

Head restrain – 2x

□ 50:50 split single fold

∘Head restrain - 2x

Automatic air conditioning (single zone)

Electric window on 2 front windows

Plastic front door trims insert & for rear side

Black rubber pedals with footrest

Front map reading lights 1x (3-position)

Day & night rear view mirror

Interior sun visor:

o Driver side

o Passenger side

Power sockets:

o 12V 120W connectors x1

o USB pod x1

Manual handbrake

Bottle holder (front 2x) Glove box compartment (front passenger side)

Storage pocket (front 2x)

Interior Trim

Fabric

Safety Features

SRS front dual airbags

Pedal release system (Decoupling mechanismfor brake &

clutch pedals during impact) ISOFIX child seat anchorages x2

Side impact door beams

ABS function

ESP (Electronic Stability Program)

Brake Assist Function

Hill holds control Hill descent control

Driver door security unlock (central locking)

High mounts stop lamp Immobilizer

Full size spare tyre

Horn - single tone *ESP is a registered trademark of Daimler AG.

*ABS is a device that assists the driver during braking. It does not eliminate the need to drive safely, for exampleby slowing down when approaching a corner.





15" Dark-Metallic Grey Alloy Rims

JIMNY RHINO EDITION ACCESSORIES

- 1. Suzuki Heritage Grille
- 2. Rhino Decals
- 3. Rain Wind Deflectors
- 4. Mirror Door Cover
- 5. Side & FrontBumper Under Garnish
- 6. "DLX" Floor Mat
- 7. Rhino Spare Tire Cover
- 8. Red Mud Flaps
- 9.Differential Guard

BODY COLOUR

JIMNY RHINO EDITION ACCESSORIES







www.suzukimalaysia.com